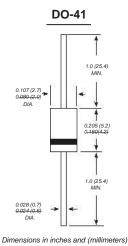


<u>1N4001 THRU 1N4007</u>

GENERAL PURPOSE SILICON RECTIFIER

Reverse Voltage - 50 to 1000 Volts Forward Current - 1.0 Ampere



FEATURES

- The plastic package carries Underwriters Laboratory Flammability Classification 94V-0
- Construction utilizes void-free molded plastic technique
- Low reverse leakage
- High forward surge current capability
- High temperature soldering guaranteed: 250°C/10 seconds,0.375"(9.5mm) lead length, 5 lbs. (2.3kg) tension

MECHANICAL DATA

Case: JEDEC DO-41 molded plastic body

Terminals: Plated axial leads, solderable per MIL-STD-750,

Method 2026

Polarity: Color band denotes cathode end

Mounting Position: Any Weight: 0.26 grams

MAXIMUM RATINGS AND ELECTRICAL CHARACTERISTICS

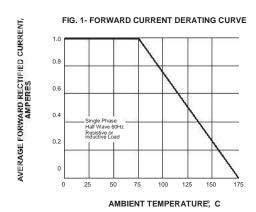
Ratings at 25°C ambient temperature unless otherwise specified. Single phase half-wave 60Hz, resistive or inductive load, for capacitive load current derate by 20%.

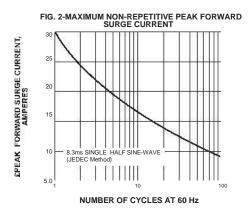
	SYMBOLS	1N 4001	1N 4002	1N 4003	1N 4004	1N 4005	1N 4006	1N 4007	UNITS
Maximum repetitive peak reverse voltage	VRRM	50	100	200	400	600	800	1000	VOLTS
Maximum RMS voltage	VRMS	35	70	140	280	420	560	700	VOLTS
Maximum DC blocking voltage	V _{DC}	50	100	200	400	600	800	1000	VOLTS
Maximum average forward rectified current 0.375"(9.5mm) lead length at Ta=75℃	l(AV)	1.0							Amp
Peak forward surge current									
8.3ms single half sine-wave superimposed on rated load (JEDEC Method)	IFSM 30.0							Amps	
Maximum instantaneous forward voltage at 1.0A	V _F	1.1						Volts	
Maximum DC reverse current Ta=25℃ at rated DC blocking voltage Ta=100℃	I _R	5.0 50.0						uA	
Typical junction capacitance (NOTE 1)	C¹	15.0						pF	
Typical thermal resistance (NOTE 2)	R⊡JA	50.0						°C/W	
Operating junction and storage temperature range	ТЈ,Тѕтс	-65 to +175						ç	

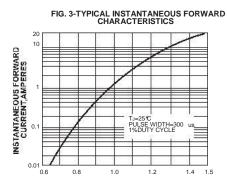
Note: 1. Measured at 1MHz and applied reverse voltage of 4.0V D.C.

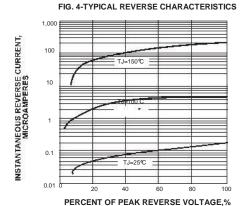
2.Thermal resistance from junction to ambient at 0.375" (9.5mm)lead length, P.C.B. mounted

RATINGS AND CHARACTERISTIC CURVES 1N4001 THRU 1N4007

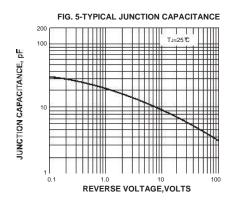


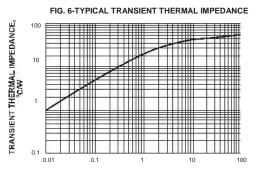












t,PULSE DURATION,sec.